#### **Pattern**

Finish

Youth Reining Youth SPB Reining

Novice Amateur Reining Amateur Reining Amateur SPB Reining

Open Junior Reining Open Senior Reining Open SPB Reining

Team Cup Reining

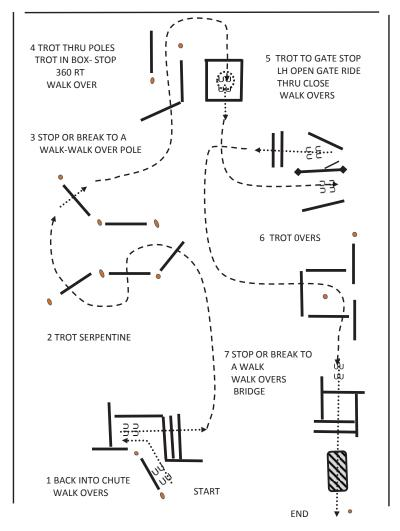
Pattern 5 Pattern 5

Pattern 5 Pattern 4 Pattern 4

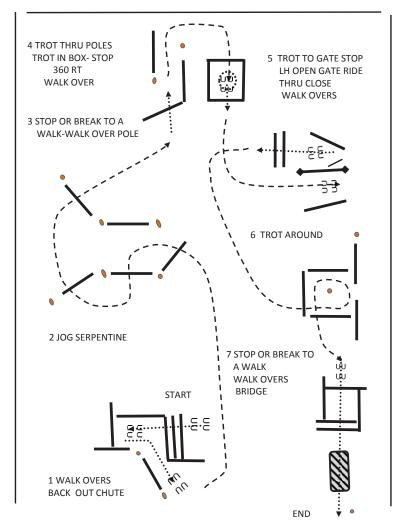
Pattern 8 Pattern 8 Pattern 5

Pattern 6

## Amateur & Amateur SPB Yearling & 2 Year Old In Hand Trail

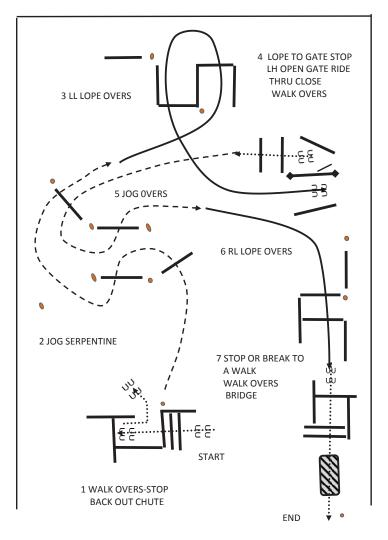


## Open & Open SPB Yearling & 2 Year Old In Hand Trail

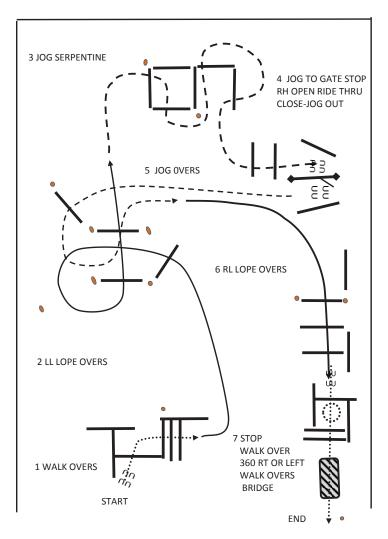




## Youth & Youth SPB & Novice Amateur Trail

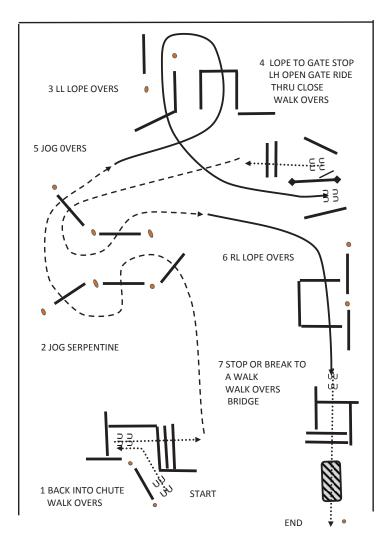


### Amateur & Amateur SPB & Team Cup Trail

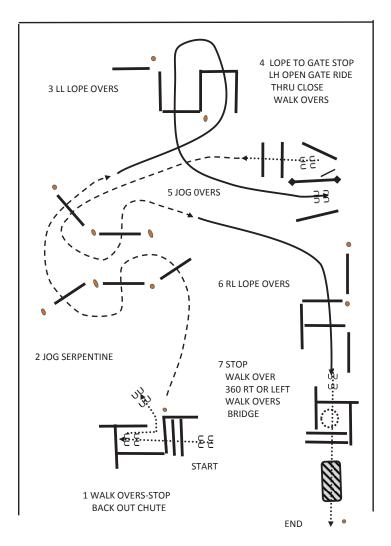




## Green Trail SPB Green Trail

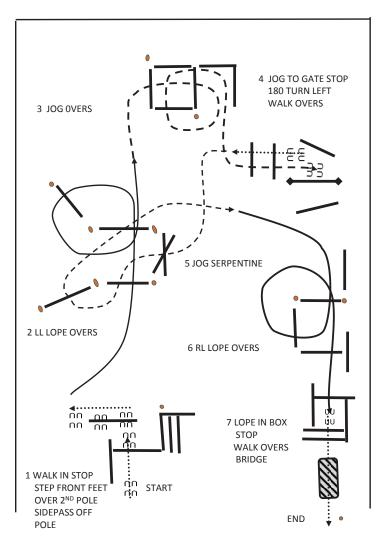


# Open Junior Trail & Open SPB Trail

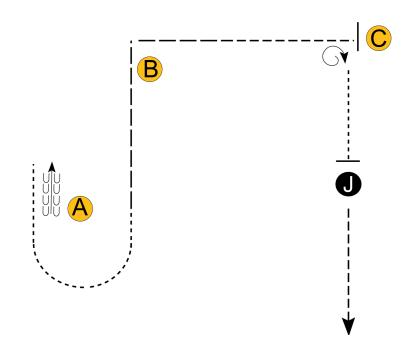




#### **Open Senior Trail**

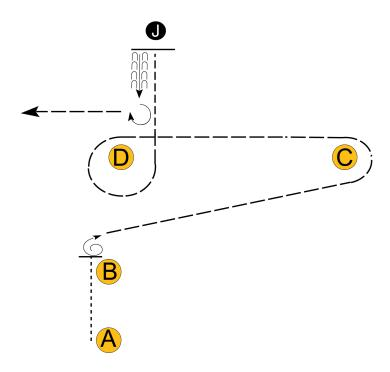


### Youth & Youth SPB & Novice Amateur Showmanship at Halter



- 1. Start at A and back 5 steps.
- 2. Walk half circle around A.
- 3. Extended trot to and around B.
- 4. Slow trot directly toward C.
- 5. Stop with hip lined up with Judge.
- 6. Perform a 450 degree turn and walk to Judge and set up for inspection.
- 7. Trot straigth away when excused.

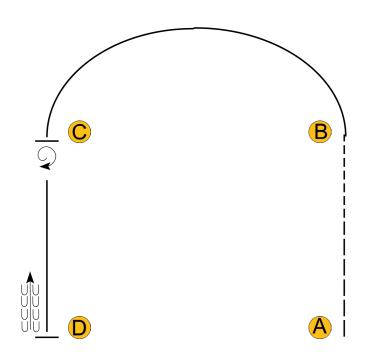
### Amateur & Amateur SPB Showmanship at Halter



- 1. Start at A. Walk past B and stop.
- 2. Perform a 405 degree turn.
- 3. Extended trot to and around C.
- 4. Continue extended trot to and around D until pattern line is crossed. Regular trot to Judge.
- 5. Stop and set up for inspection
- 6. When dismissed, back two horse lengths.
- 7. Perform a 270 degree turn. Pattern is over.

Exit at a trot.

### Youth & Youth SPB & Novice Amateur & Team Cup Western Horsemanship

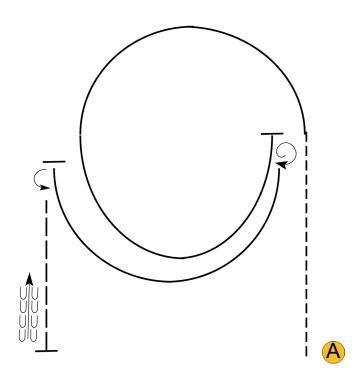


#### Be ready at A.

- 1. Extended jog then slow to a jog before B.
- 2. At B, lope left lead toward C.
- 3. At C, stop and perform a 360 degree turn to the right.
- 4. Lope on the right lead to D. Stop and back approximately one horse length.

#### Exit at a jog.

## Amateur & Amateur SPB Western Horsemanship

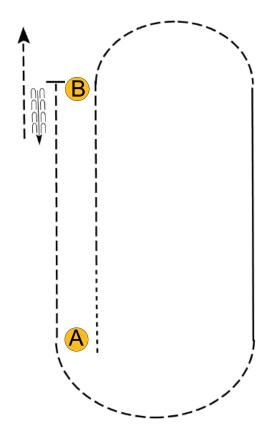


#### Be ready at A.

- 1. Jog a straight line then lope a circle to the left on the left lead.
- 2. Stop, perform a 540 degree turn to the right, then lope a 1/2 circle on the right lead.
- 3. Stop, perform a 180 degree turn to the left, then extend the jog until even with marker.
- 4. Stop and back one horse length.

#### Exit at a jog.

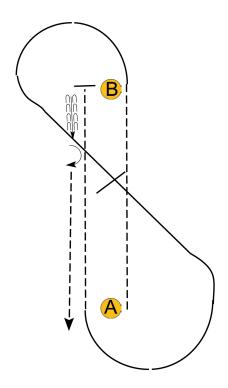
## Youth & Youth SPB & Novice Amateur Hunt Seat Equitation



#### Be ready at A.

- 1. Walk approximately 2 horse lengths.
- 2. Posting trot on the left diagonal to B and in a half circle until even with B.
- 3. Canter on the right lead until even with A.
- 4. Sitting trot in a half circle to A.
- 5. Posting trot on the right diagonal to B.
- 6. Halt and back approximately one horse length.
- 7. Exit pattern at a sitting trot

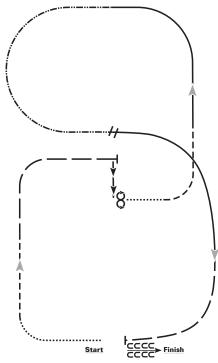
### Amateur & Amateur SPB Hunt Seat Equitation



#### Be ready at A.

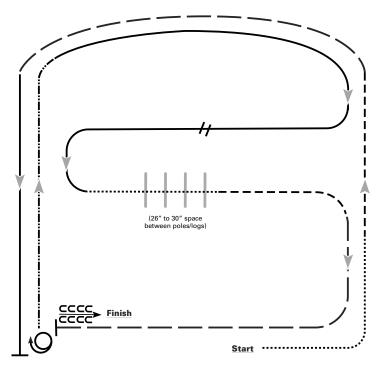
- 1. Posting trot on the left diagonal halfway to B. Change diagonals and trot to B.
- 2. Left lead canter around B and halfway to A on the diagonal.
- 3. Halt halfway to B. Hesitate. Right lead canter around and until even with A.
- 4. Sitting trot halfway to B. Posting trot on the right diagonal to B.
- 5. Halt and back approximately one horse length.
- 6. Perform a 180 degree turn right on the forehand and exit at a sitting trot.

## Amateur Ranch Riding



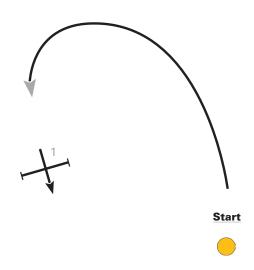
- 1. Walk to the left around corner of the arena
- 2. Trot
- 3. Extend alongside of the arena and around the corner to center
- 4. Stop, side pass right
- 5. 360 turn each direction (either way 1st)
- 6. Walk
- 7. Trot
- 8. Lope left lead
- 9. Extend the lope
- 10. Change leads (simple or flying)
- 11. Collect to the lope
- 12. Extend trot
- 13. Stop and back

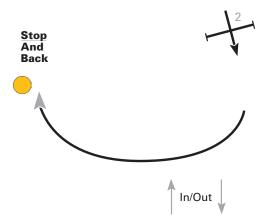
## Open & Open SPB Ranch Riding



- 1. Walk
- 2. Trot
- 3. Extended trot
- 4. Left lead lope
- 5. Stop, 1½ turn right
- 6. Extended lope
- 7. Collect to working lope (right lead)
- 8. Change leads (simple or flying)
- 9. Walk
- 10. Walk over logs
- 11. Trot
- 12. Extend trot
- 13. Stop and back

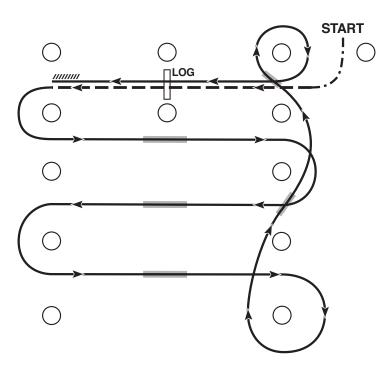
### All Classes Hunter Hack





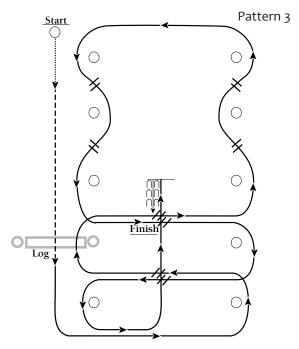
## Open Green & Open SPB Green Western Riding

Pattern 2



- 1. Walk, transition to log, jog over log.
- 2. Transition to left lead lope
- 3. First crossing change.
- 4. Second crossing change.
- 5. Third crossing change.
- 6. Circle and first line change.
- 7. Second line change and circle.
- 8. Lope over log.
- 9. Stop and back.

## Youth & Youth SPB & Amateur & Amateur SPB & Open & Open SPB Western Riding



- 1. Walk halfway between markers; transition to jog, jog over log.
- 2. Transition to lope, lope to left around end.
- 3. First crossing change.
- 4. Lope over log.
- 5. Second crossing change.
- 6. First line change.
- 7. Second line change.
- 8. Third line change.
- 9. Fourth line change.
- 10. Third crossing change.
- 11. Fourth crossing change.
- 12. Lope up the center, stop and back.