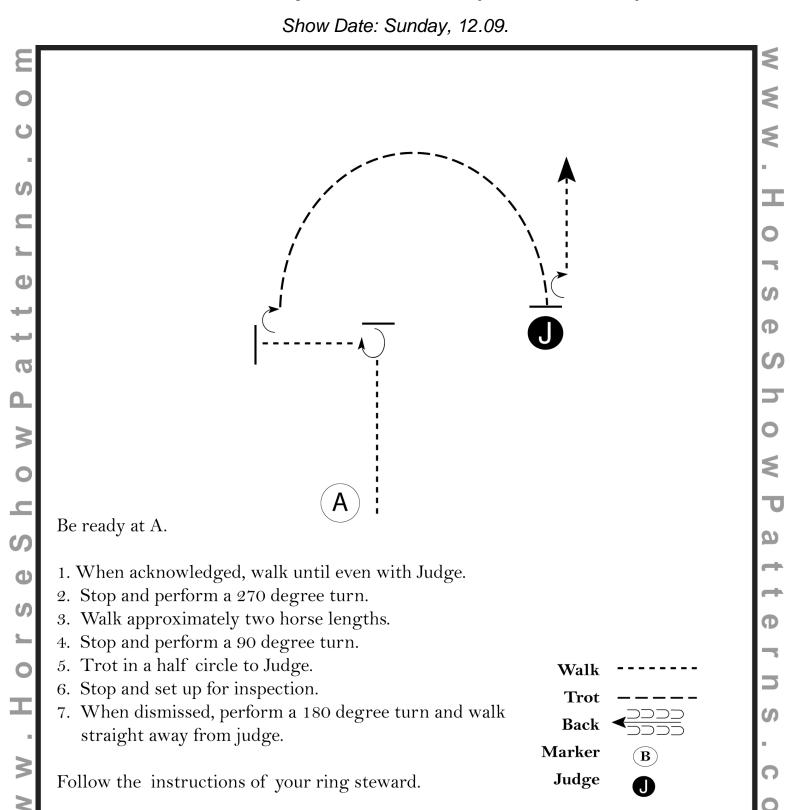
Q 10

Showmanship at Halter 1 - 2 (Novice Youth)



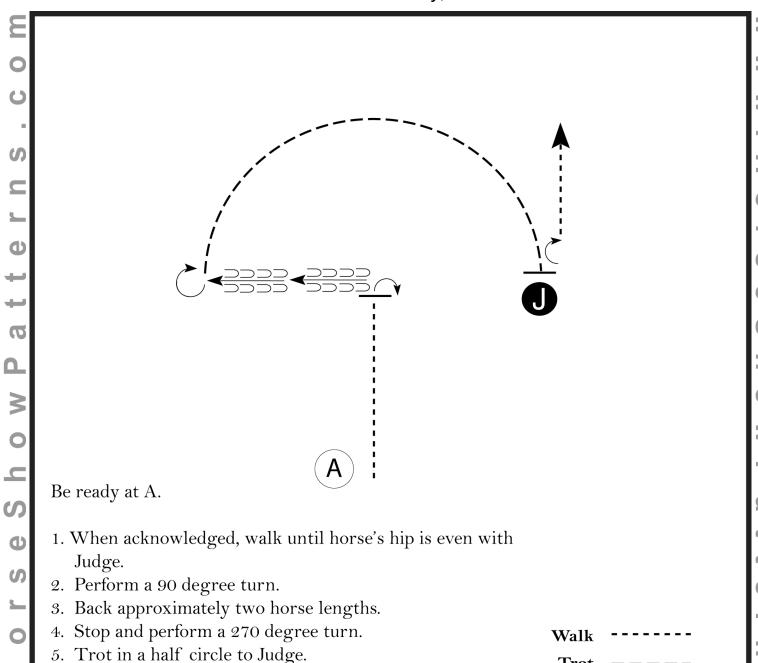
[S/1-68]

Pattern Provided by: Showmanagement

Q 10

Showmanship at Halter 1 - 4 (Youth)

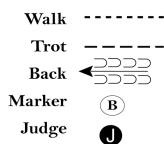
Show Date: Sunday, 12.09.



6. Stop and set up for inspection.

7. When dismissed, perform a 180 degree turn and walk straight away from judge.

Follow the instructions of your ring steward.

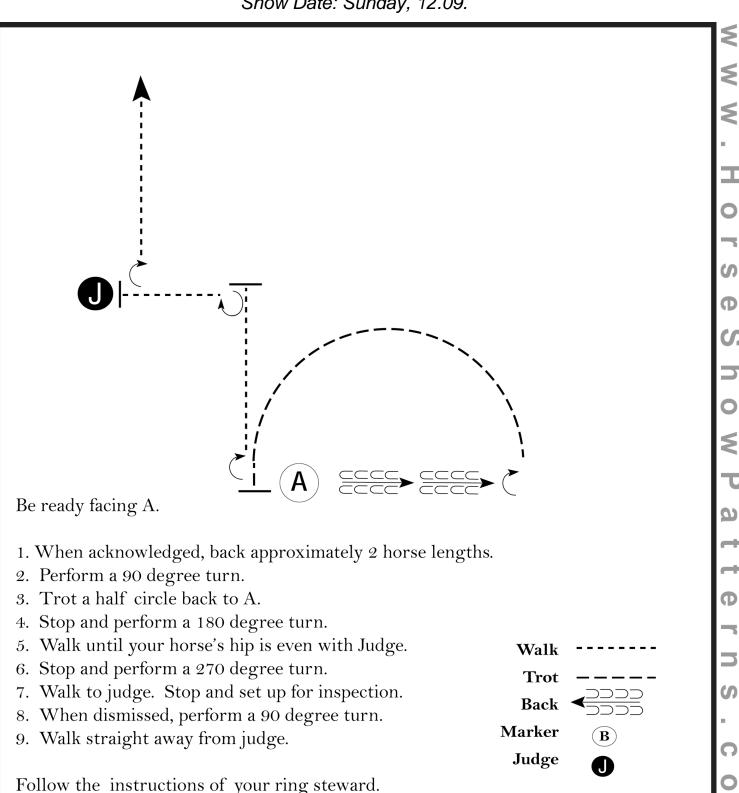


[S/2-68]

Pattern Provided by: Showmanagement

Showmanship at Halter 1 - 2 (Novice Amateur)

Show Date: Sunday, 12.09.



O

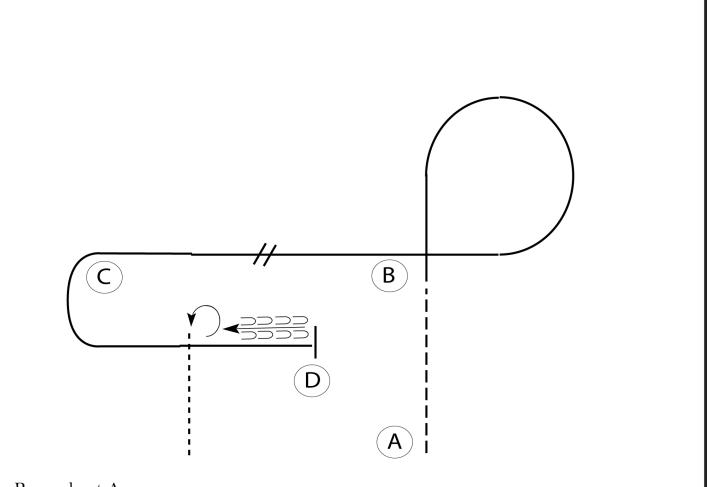
O r s e

[S/2-67]

Pattern Provided by: Showmanagement

Western Horsemanship 1 - 4 (Youth)

Show Date: Sunday, 12.09.



Be ready at A.

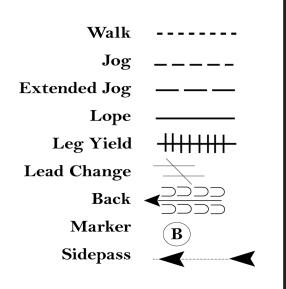
Ф

Ф

(J)

- 1. Jog from A to B.
- 2. Lope a circle to the right.
- 3. Halfway between B and C, perform a simple lead change.
- 4. Lope on the left lead to D.
- 5. Stop at D and back approximately one horse length.
- 6. Spin 3/4 turn to the left and walk off.

Follow the instructions of your ring steward.



[WH/2-70]

Pattern Provided by: Showmanagement