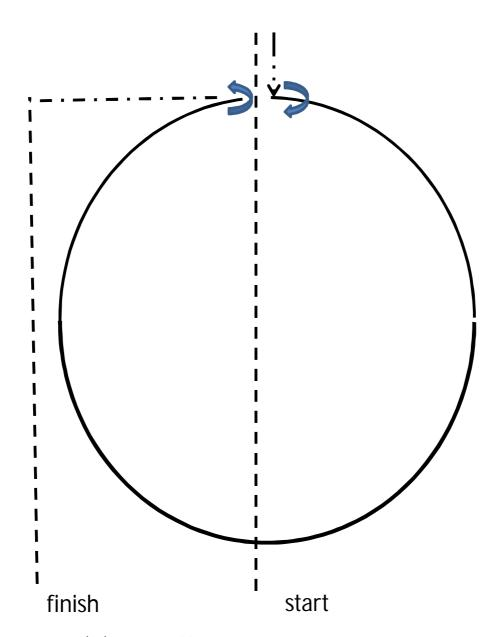


Pattern Show 1/2

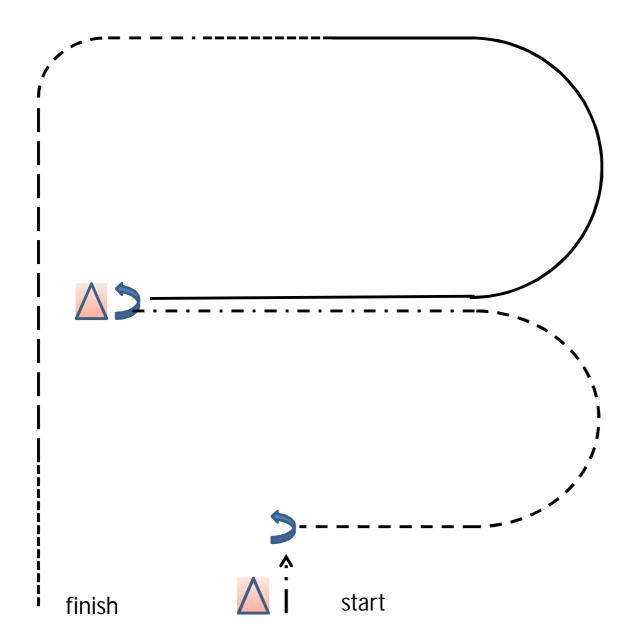
Richter: Torsten Haier und Susanne Haug

ROA 2016 Show 1/2 Hunt Seat Equitation Amateur/Youth



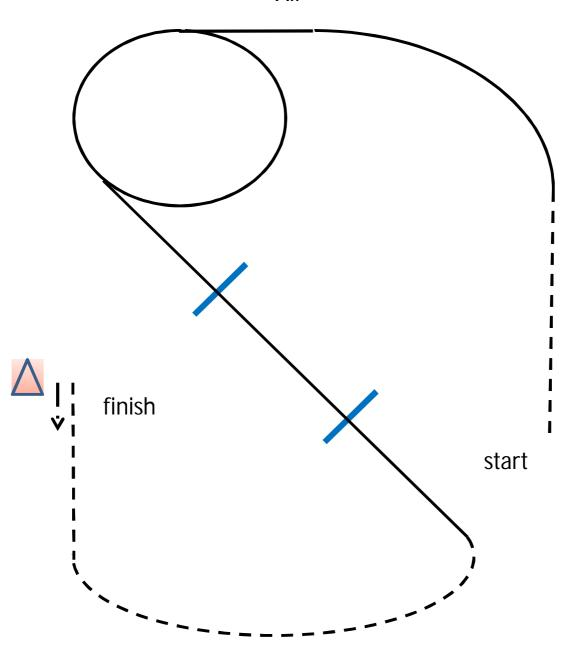
- 1. Trot (LD), at the middle of the arena RD
- 2. Back up one horse length
- 3. 450° turn right on hocks
- 4. Canter ¼ right circle, extend to hand gallop for half circle, back to regular canter
- 5. Stop and perform a 180° turn left on forehand
- 6. sitting trot around a square corner
- 7. Extended trot to finish

ROA 2016 Show 1/2 Hunt Seat Equitation Novice



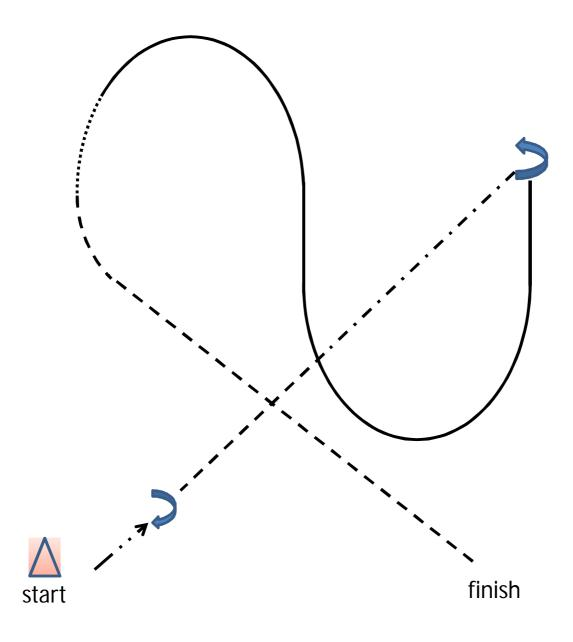
- 1. At A back up one horse length
- 2. Turn 90° left on forehand
- 3. Trot straight (LD), change diagonal, half circle, sitting trot to B
- 4. Stop and perform a 180° left turn on haunches
- 5. Canter (LL) to the opposite side and perform ½ circle
- 6. At the middle of the arena walk for two horse length
- 7. Trot around the corner then perform a two point position
- 8. Walk to finish

ROA 2016 Show ½ Hunter Hack All



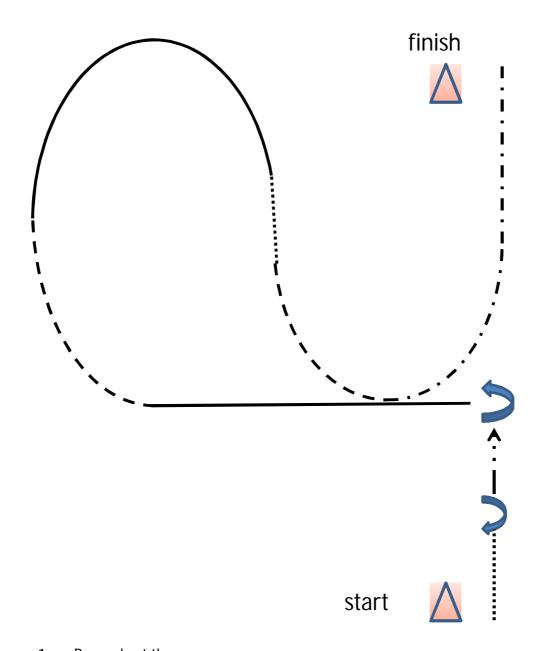
- 1. Trot at the long side of the arena
- 2. Canter (LL)
- 3. Canter a circle, then go to diagonal
- 4. Perform two jumps at a distance of 14 meters
- 5. Trot around the short side of the arena, continue to the marker
- 6. stop and back one horse length
- 7. Trot to exit the arena

ROA 2016 Show 1/2 Western Horsemanship Amateur / Youth



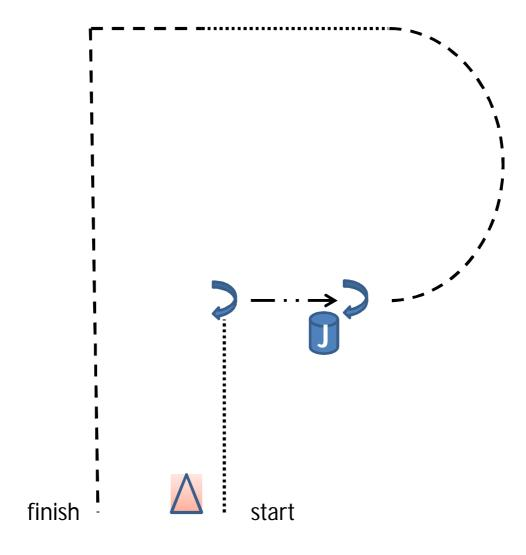
- 1. Be ready at the cone
- 2. Back up one horse length
- 3. Turn 540° right
- 4. Jog ,at the center of the arena extend the jog
- 5. Turn approximately 230° left
- 6. Lope (LL) a serpentine
- 7. Walk for two horse length, while walking drop your stirrups
- 8. Jog to finish

ROA 2016 Show 1/2 Western Horsemanship Novice



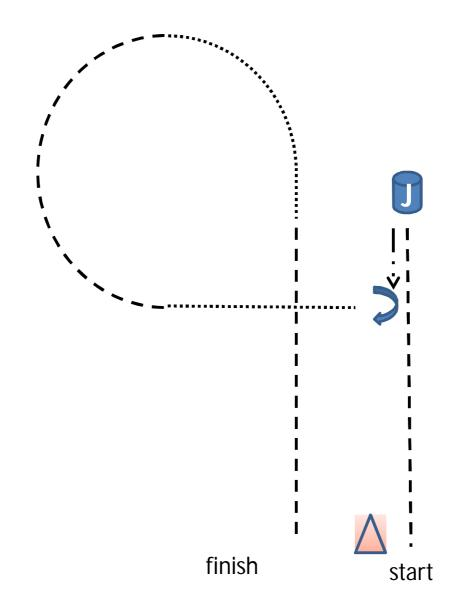
- 1. Be ready at the cone
- 2. Walk approximately two horse length, then turn 180° right
- 3. Back up one horse length. then turn 270° left
- 4. Lope (LL) straight, perform ¼ circle at the jog
- 5. Lope (RL) half circle, break to a walk
- 6. Jog ¼ circle, then extend the jog to finish
- 7. When passing the cone you are excused
- 8. Jog to exit

ROA 2016 Show 1/2 Showmanship Amateur / Youth



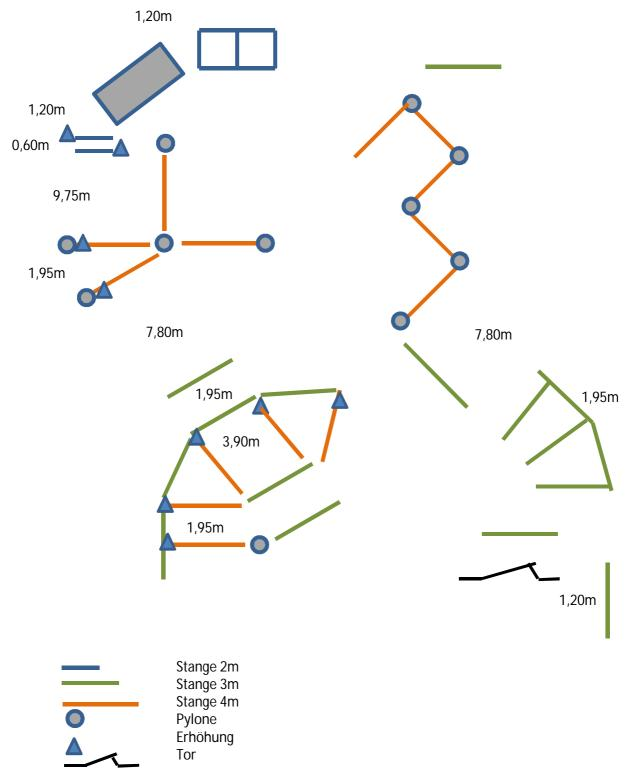
- 1. Be ready at the cone
- 2. Walk, then perform a 270° turn
- 3. Back up until even with the judge
- 4. set up for inspection, when dismissed turn 180°
- 5. Jog half circle, then walk approximately three horse length
- 6. Jog a square corner, then straight to finish
- 7. Stop when even with the cone

ROA 2016 Show 1/2 Showmanship Novice

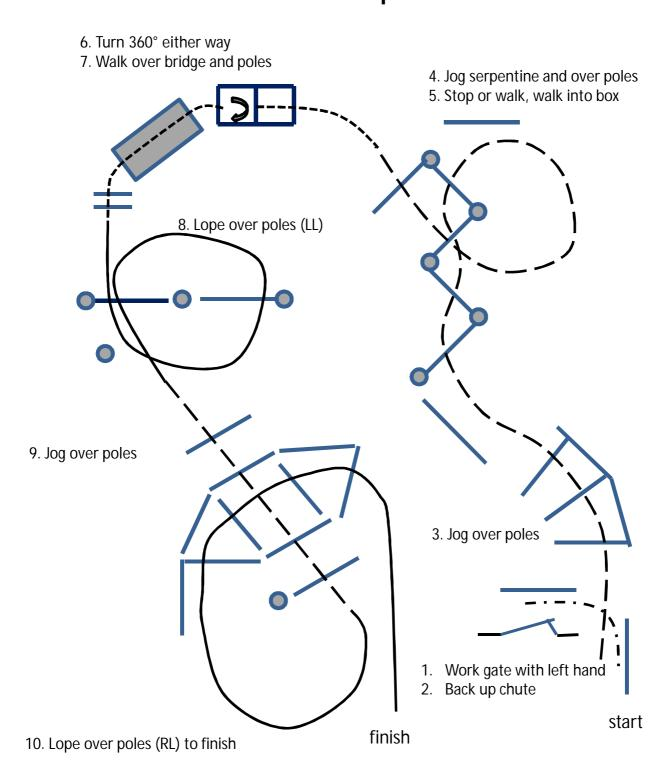


- 1. Be ready at the cone
- 2. Jog straight to the judge
- 3. set up for inspection, when dismissed back up one horse length
- 4. Turn 630°, then walk to the center of the arena
- 5. Jog half circle, then walk ¼ circle
- 6. When next to the judge jog to finish
- 7. Stop when even with the cone

ROA 2016 Show 1/2 Trail Bauplan

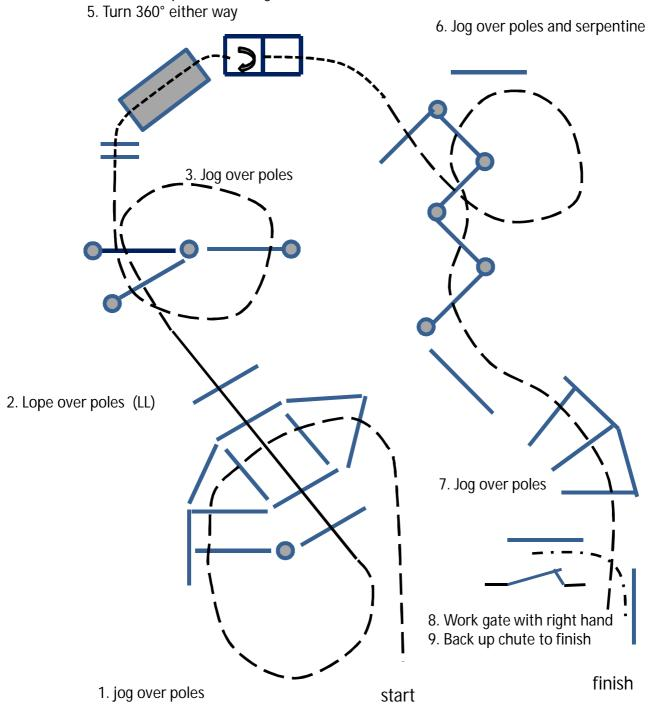


ROA 2016 Show 1/2 Trail Junior Open

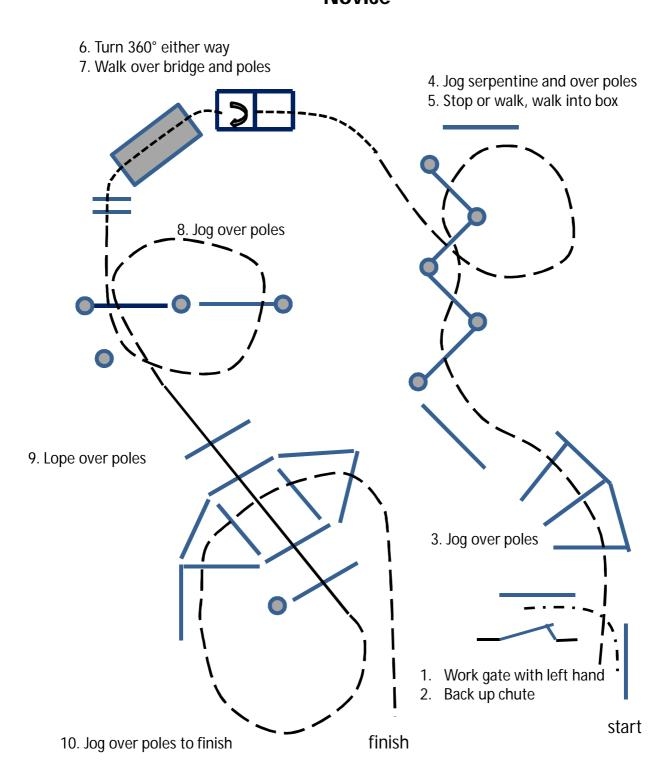


ROA 2016 Show 1/2 Trail Green Open

4. Walk over poles and bridge into box

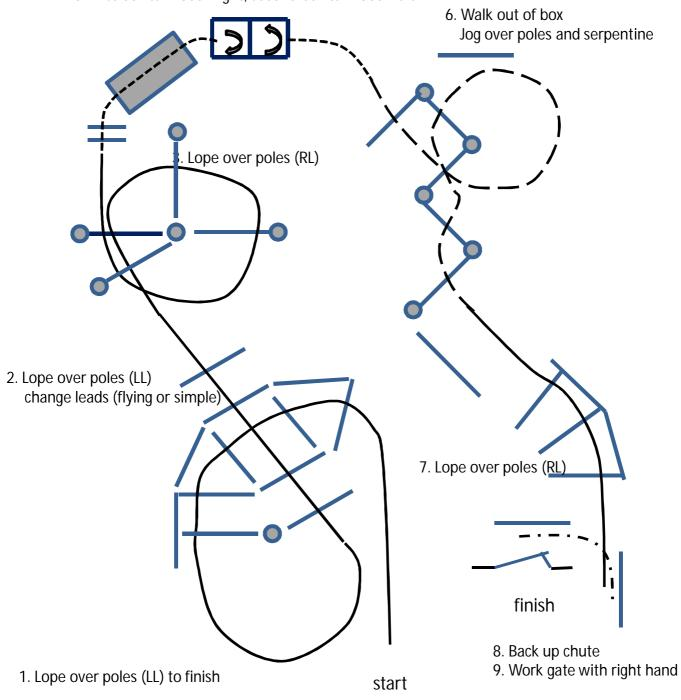


ROA 2016 Show 1/2 Trail Novice

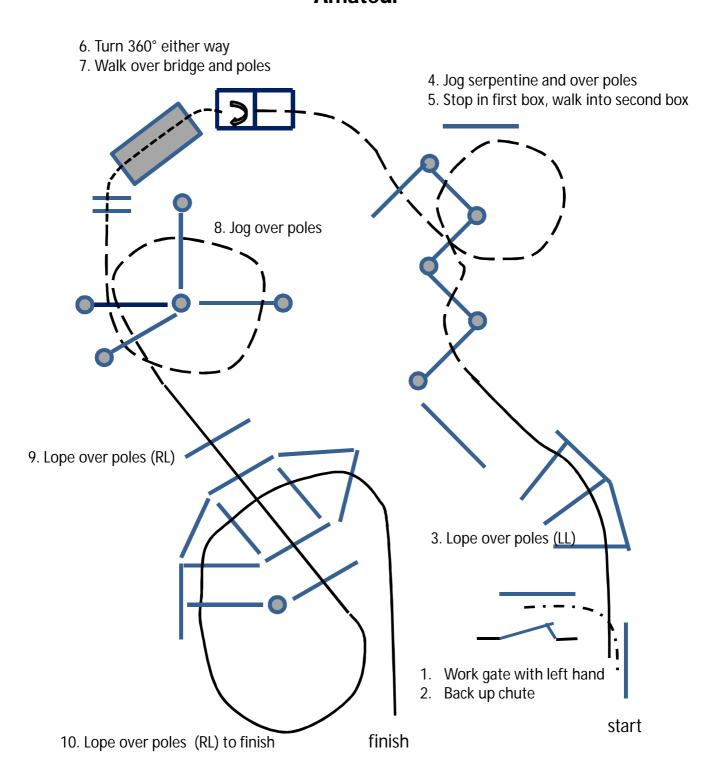


ROA 2016 Show 1/2 Trail Senior Open

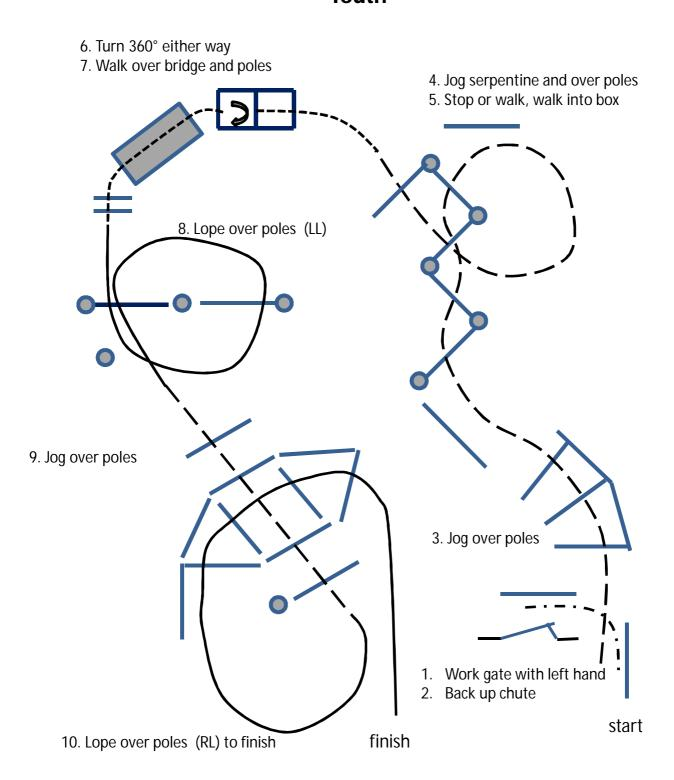
- 4. Walk over poles and bridge into box
- 5. First box turn 360° right, second box turn 360° left



ROA 2016 Show 1/2 Trail Amateur



ROA 2016 Show 1/2 Trail Youth



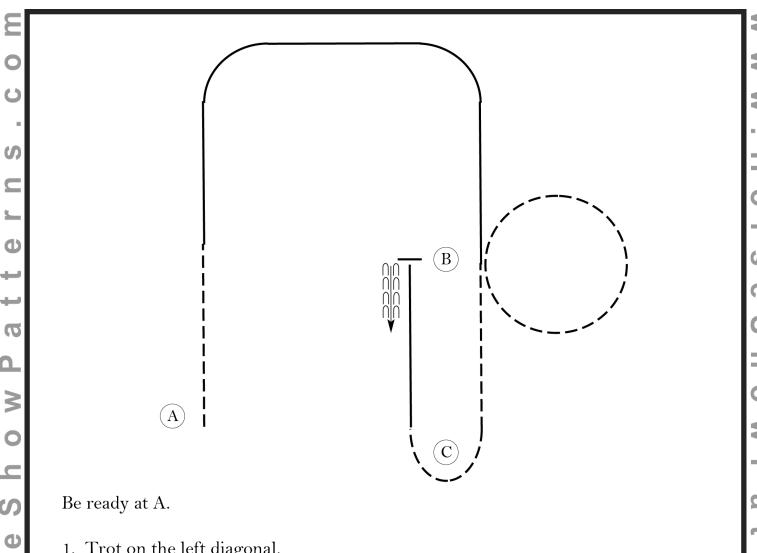


Pattern Show 3/4

Richter:
Nancy N Wilde
Sylvia Katschker

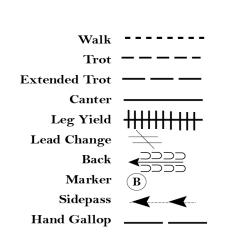
Hunt Seat Equitation (Amateur and Youth)

Show Date: 29.7.-31.7.2016



- 1. Trot on the left diagonal.
- 2. Canter on the right lead to B.
- 3. Trot a circle to the left on the correct diagonal.
- 4. Continue halfway to C in a 2 point position.
- 5. Sitting trot to and around C.
- 6. Canter left lead to B.
- 7. Stop and back.

S

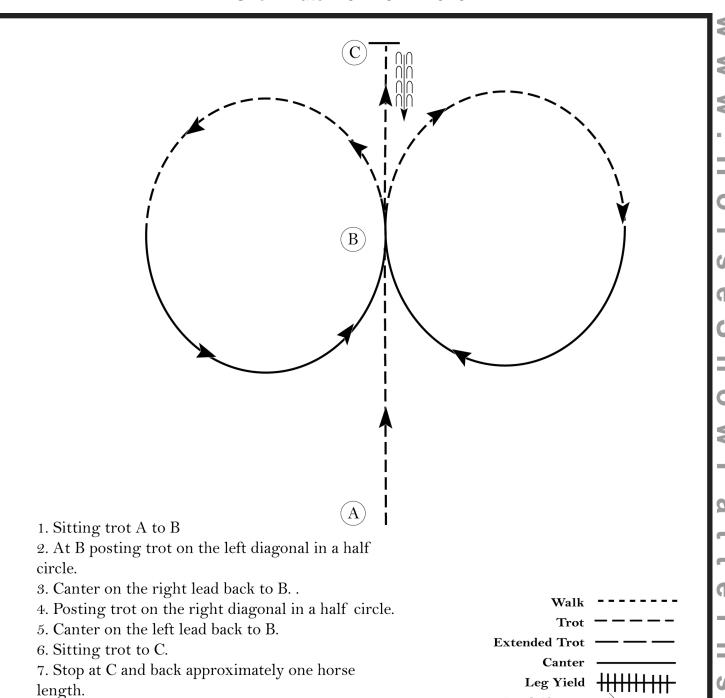


[HSE/3-77]

Pattern Provided by: Sylvia Katschker

Hunt Seat Equitation (Nov. A and Nov Y)

Show Date: 29.7.-31.7.2016



Ф

e Show Pat

S

Exit at a sitting trot.

[HSE/2-21]

Lead Change

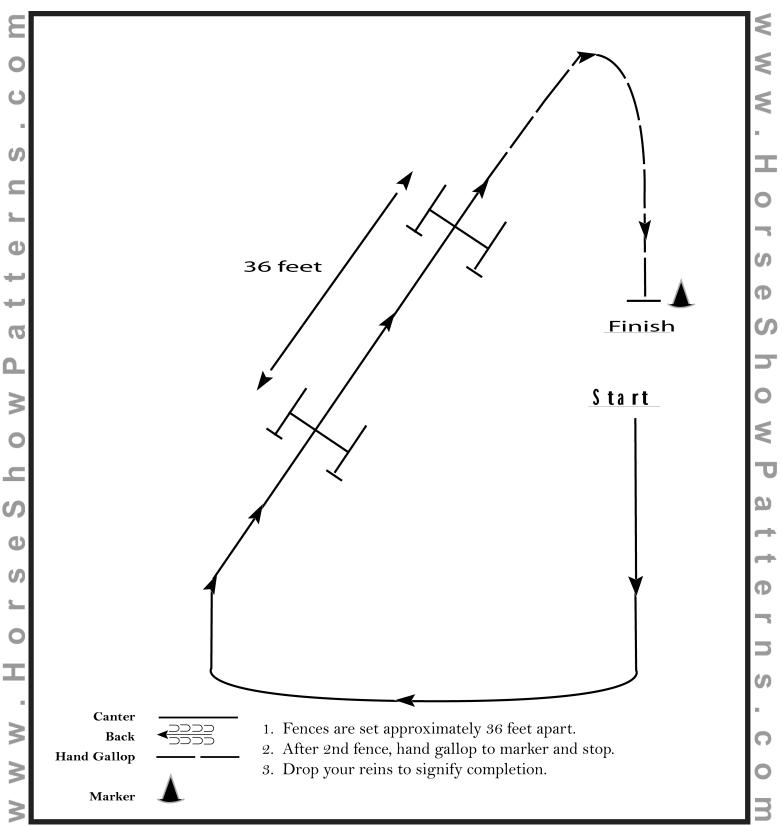
Back

Marker Sidepass Hand Gallop

Pattern Provided by: Sylvia Katschker

Hunter Hack Open / Amateur

Show Date: 26. - 31. Juli 2016

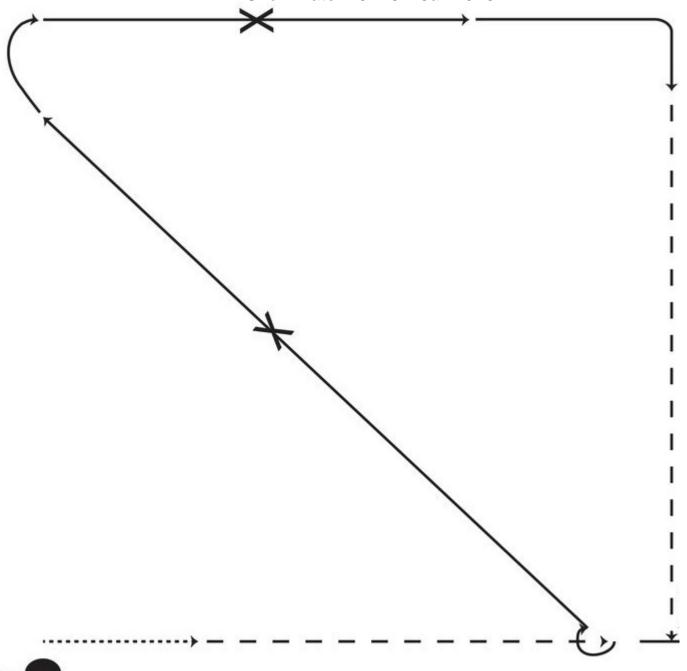


[HH/36-9]

Pattern Provided by: Reitverein Wenden e.V.

Western Horsemanship Amateur und Youth

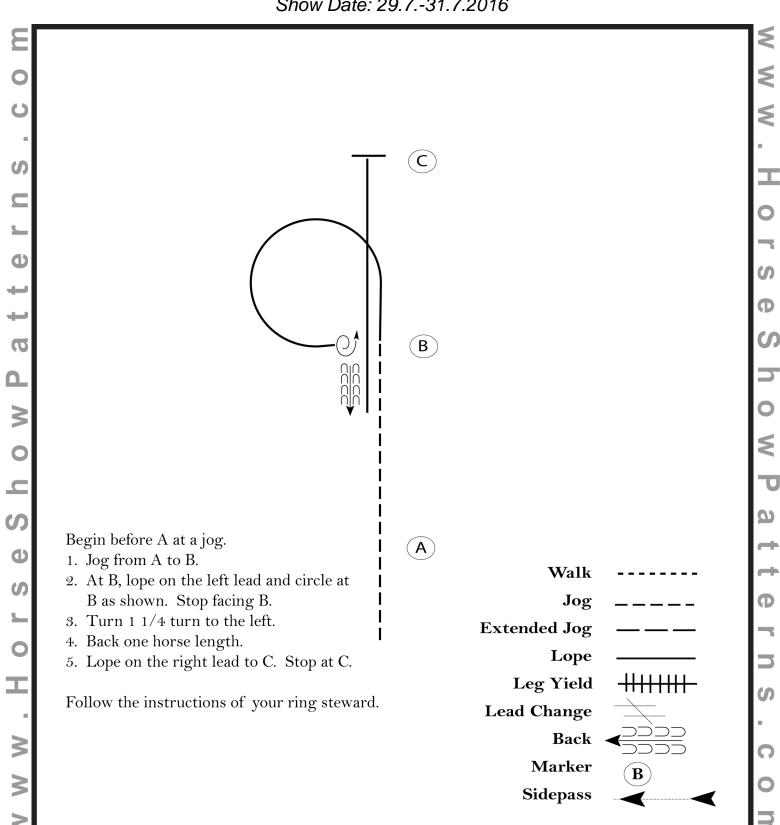
Show Date: 26. - 31. Juli 2016



- 1. Walk 10 feet, jog across arena.
- 2. Right turn and lope on right lead.
- 3. Simple change of leads, through a walk, at X.
- 4. Counter-lope the corner, simple change of leads, through a jog, at the X.
- 5. Lope the corner, extended jog. Halt and back.
- 6. Exit.

W. Horsemanship (Nov. A and Nov Y)

Show Date: 29.7.-31.7.2016

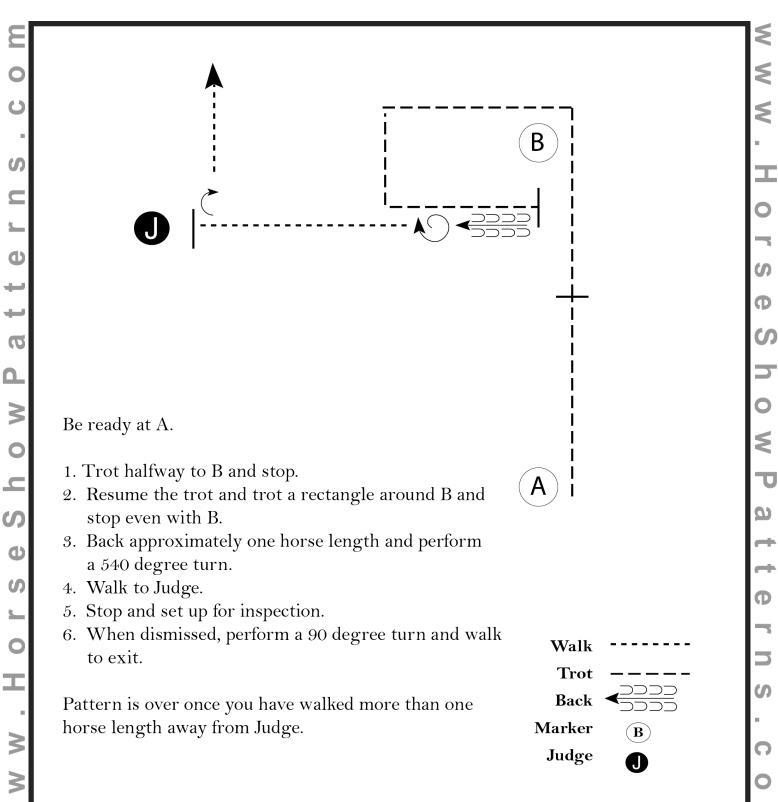


[WH/2-17]

Pattern Provided by: Sylvia Katschker

Showmanship (A and Y; add: trot, stop and set up for a brief inspection)

Show Date: 29.7.-31.7.2016

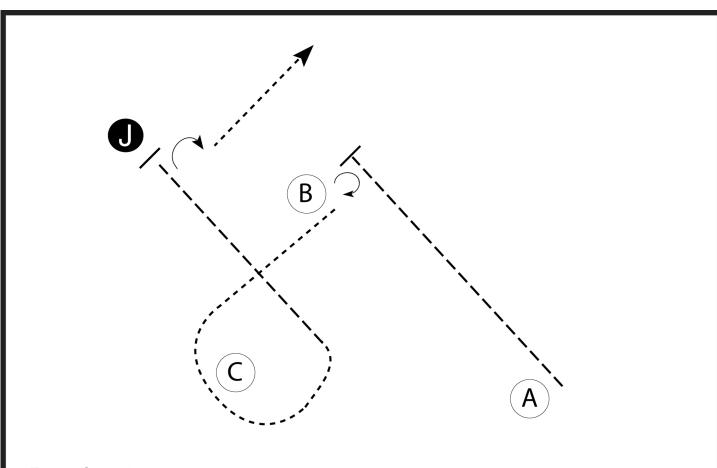


[S/3-95]

Pattern Provided by: Sylvia Katschker

Showmanship (Nov. A and Nov Y)

Show Date: 29.7.-31.7.2016



Be ready at A.

Ф

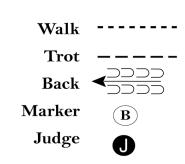
ShowP

Ф

S

- 1. Trot from A to B.
- 2. Stop just before B and perform a 270 degree turn.
- 3. Walk to and around C as shown.
- 4. Trot to judge.
- 5. Stop and set up for inspection.
- 6. When dismissed, perform a 90 degree turn and walk away.

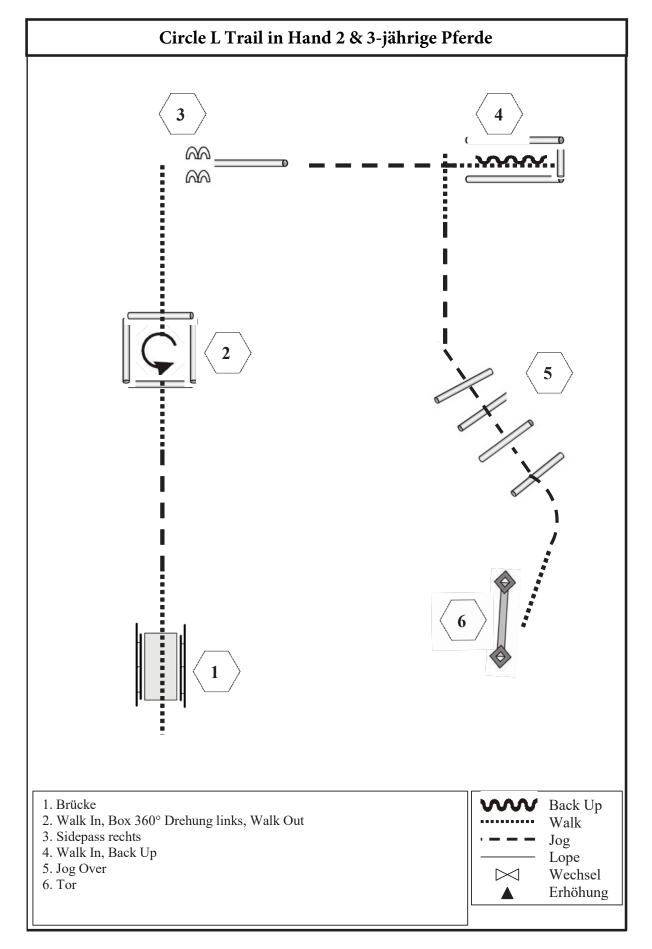
Follow the instructions of your ring steward.

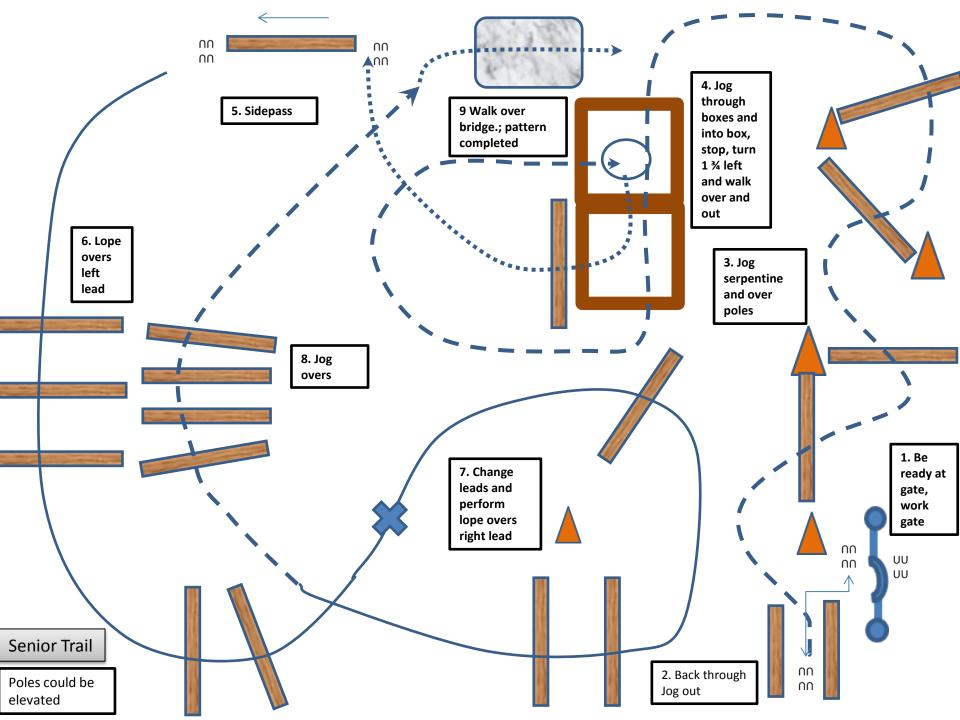


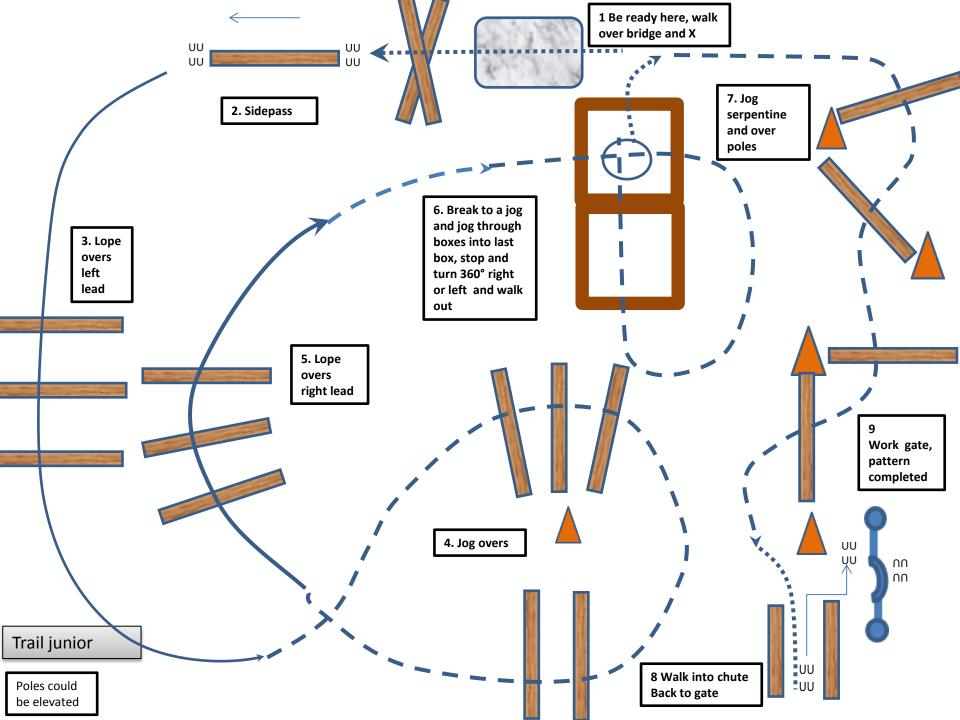
[S/2-47]

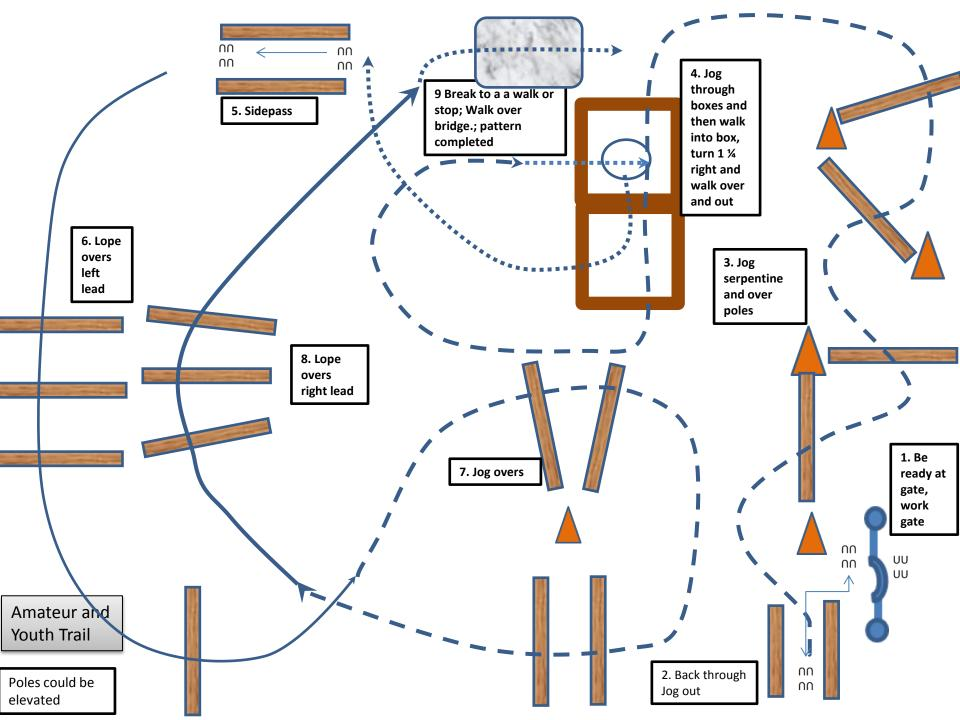
Pattern Provided by: Sylvia Katschker

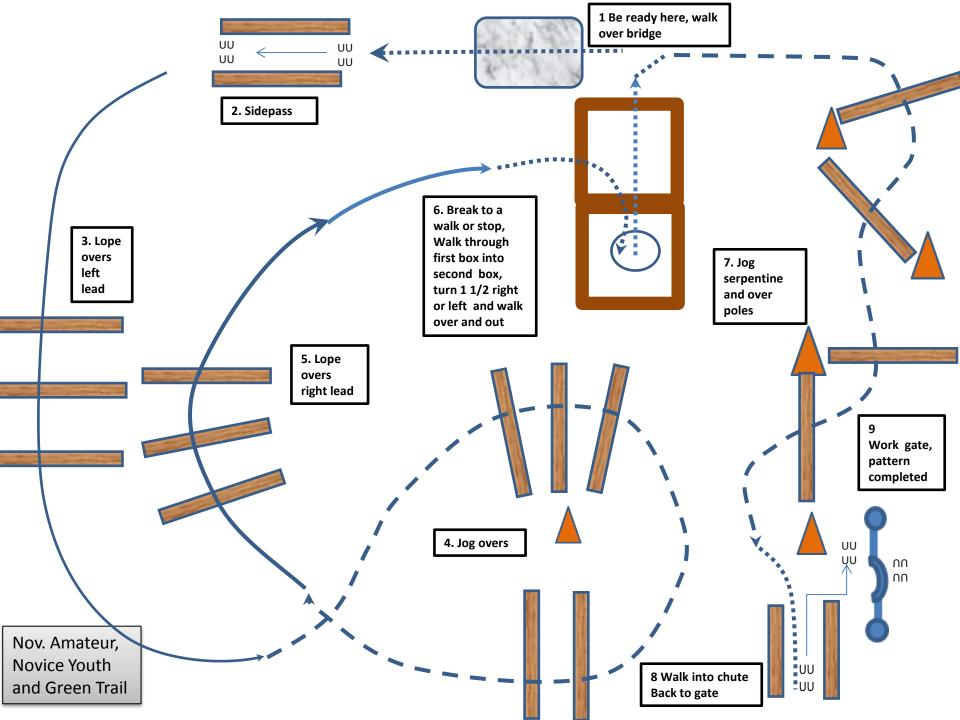
Show Date: 26. - 31. Juli 2016





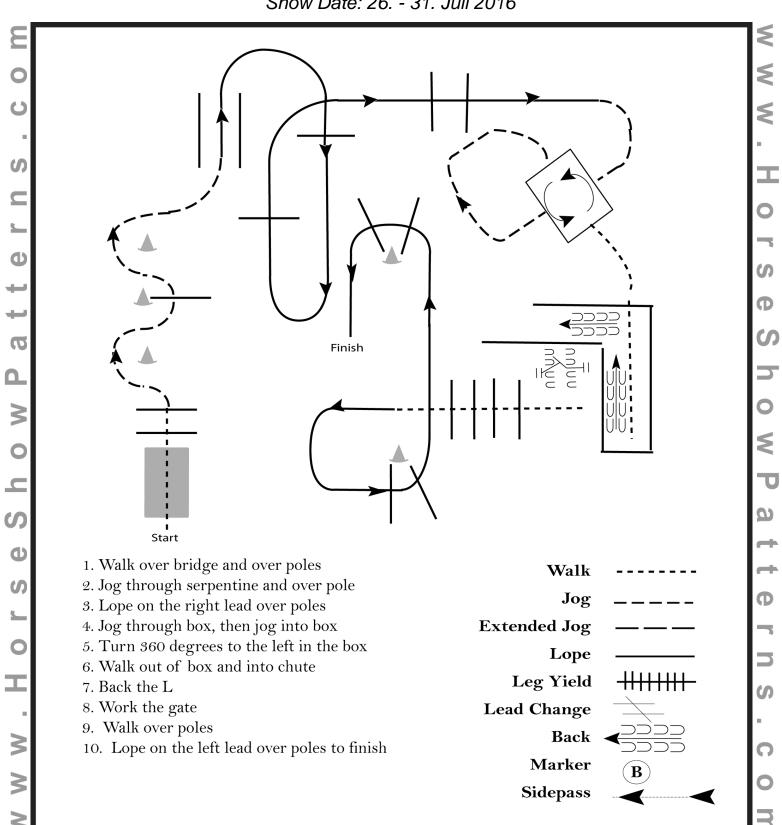






Invitation Trail

Show Date: 26. - 31. Juli 2016

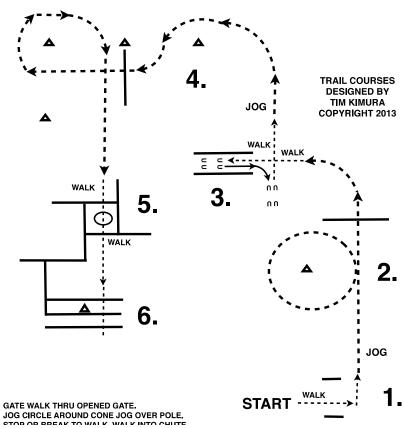


[T/3-4]

Pattern Provided by: Reitverein Wenden e.V.

Para Trail

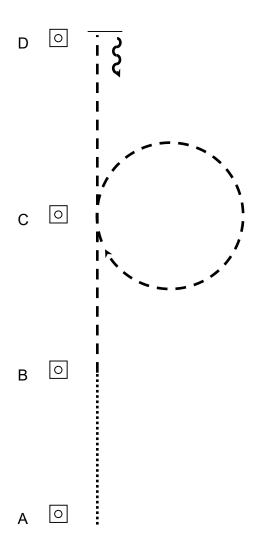
Show Date: 26. - 31. Juli 2016



- 1. Gate walk thru opened gate.
- 2. Jog circle around cone jog over pole.
- 3. Stop or break to walk, walk into chute back thru poles turn and walk forward.
- 4. Jog around cones
- 5. Stop or break to walk, walk into box, execute a 360 turn either way, walk out.
- 6. Walk over poles.

Para Horsemanship


Show Date: 26. - 31. Juli 2016



Start neben Punkt A

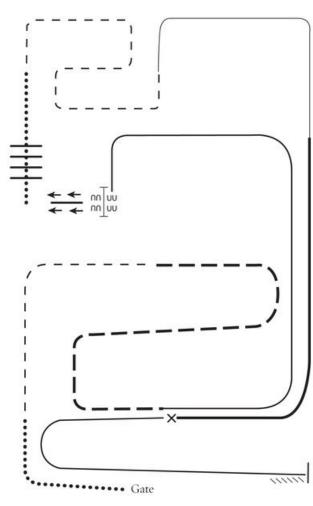
Von A nach B Walk
Von B nach C Jog
Bei C einen Zirkel rechts
Von C nach D Jog
Bei D Stop

6 Tritte Back-Up



Amateur Ranch Riding

Show Date: 26. - 31. Juli 2016



I. Walk 2. Trot

3. Extended Trot

Left lead lope; stop
 Right hand push gate

6. Sidepass left

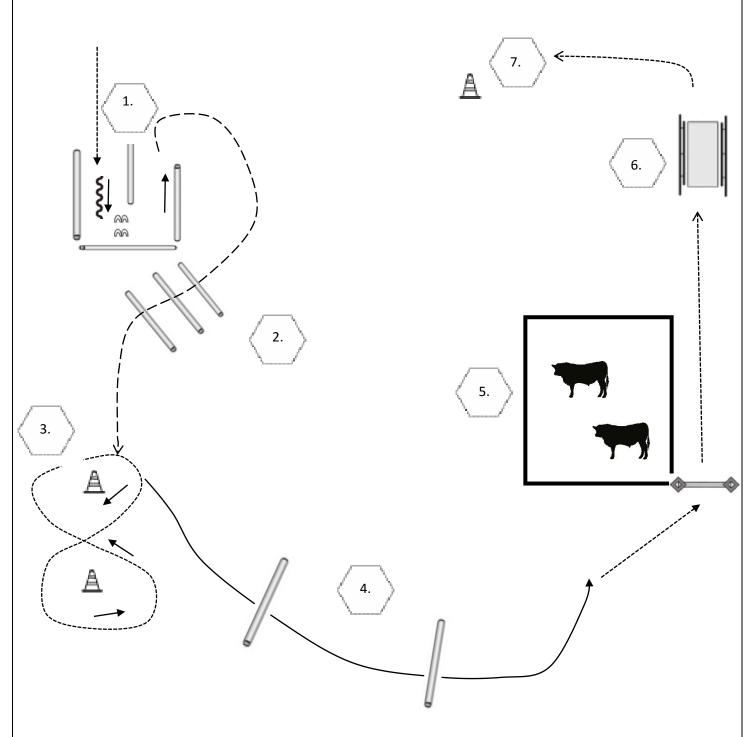
Walk over logs
 Trot corners

9. Right lead lope 10. Extended lope

Change leads
 Left lead lope
 Stop and back

Note: The drawn description of this pattern is only intended for the general depictions of the pattern. Contestants should utilize the arena space to best exhibit their horses.





- 1. Rückwärts Seitwärts Vorwärts
- 2. Trab über die Stangen
- 3. Baumstamm ziehen um die Pylonen
- 4. Galopp über die Stange
- 5. Im Schritt durchs Tor und am Rindergatter vorbei
- 6. Im Schritt über die Brücke
- 7. Ground Tie alle 4 Hufe anheben



Regelbuchpattern

Reining	Show 1/2	Show 3/4
Amateur	# 10	# 11
Youth	# 7	# 4
Nov. Youth	#8	# 6
Nov. Amateur	#8	# 6
Senior Open	# 9	# 1
Junior Open	# 5	# 1
Green Open	# 1	# 5
FN Junge Reiter		# 2
FN Junioren		#3
FN Senioren		# 10

Ranch Riding	Show 1/2	Show 3/4
Amateur	# 4	Siehe gedruckte Pattern
Youth	# 4	# 3
Nov. Amateur	# 4	# 1
Senior Open	# 1	# 5
Junior Open	# 1	# 2
CL RR		EWU # 13

Western Riding	Show 1/2	Show 3/4
Amateur	# 4	# 2
Youth	# 4	# 2
Nov. Youth	L1#3	L1 # 1
Nov. Amateur	L1#3	L1 # 1
Open	# 2	# 3
Green Open	L1 # 3	L1 # 1

Working Cowhorse	Show 3/4
Alle Klassen	WK # 3