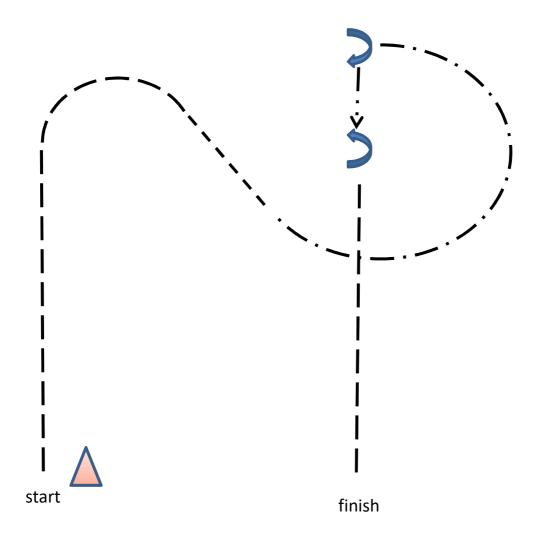


BCC Summer Bowl 2019 Western Horsemanship W/T



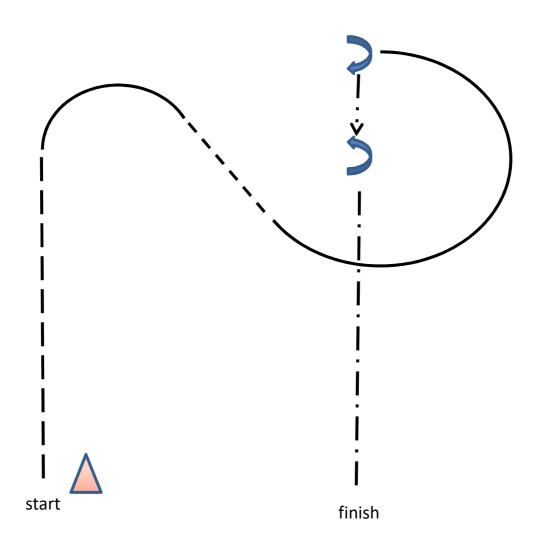


- 1. Be ready at A
- 2. Trot down the arena
- 3. Trot small ½ circle, then walk two horse lengths
- 4. Extended trot as drawn
- 5. Stop and perform 90° right turn
- 6. Back up one horse length
- 7. Turn 180° left
- 8. Jog to finish



BCC Summer Bowl 2019 Western Horsemanship L1 Amateur/Youth, RO



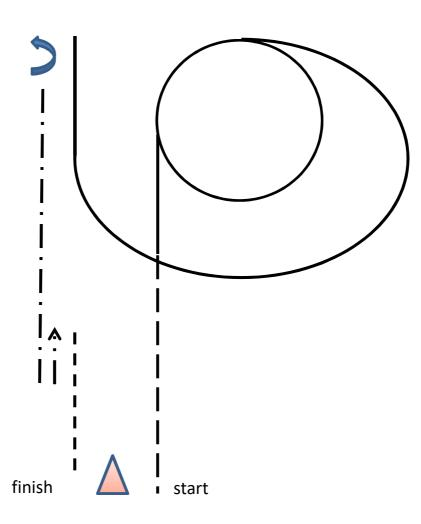


- 1. Be ready at A
- 2. Trot down the arena
- 3. Lope (RL) small ½ circle, then walk two horse lengths
- 4. Lope (LL) as drawn
- 5. Stop and perform 90° right turn
- 6. Back up one horse length
- 7. Turn 180° left
- 8. Extended jog to finish



BCC Summer Bowl 2019 Western Horsemanship Amateur/Youth



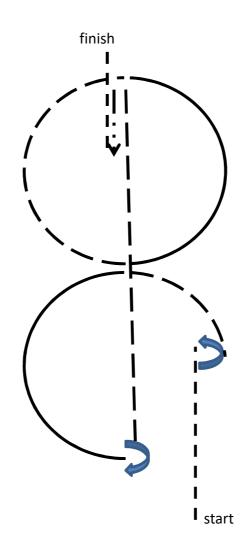


- 1. Be ready at A
- 2. Trot down the middle line
- 3. Lope (RL) straight, then perform a small circle
- 4. Continue to lope (RL) as drawn
- 5. Stop and perform 1 ½ left turn
- 6. Extended jog, back up one horse length
- 7. Walk to finish



BCC Summer Bowl 2019 Hunt Seat Equitation L1 Amateur/Youth



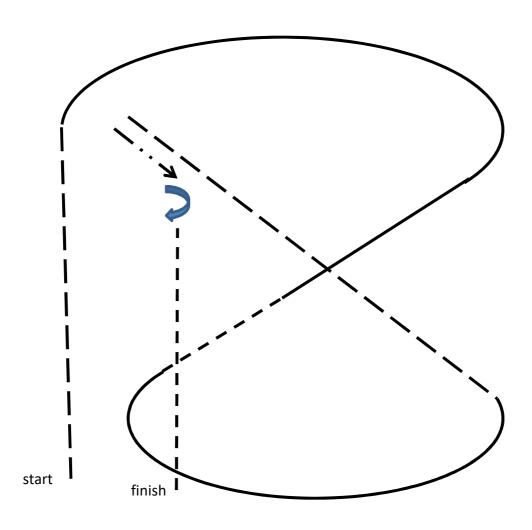


- 1. Walk, stop, perform a right 360° turn on hocks
- 2. Trot (RD) ¼ circle
- 3. Trot (LD) ½ circle
- 4. Canter ½ right circle
- 5. Perform a simple lead change, then continue to canter ½ left circle
- 6. Stop and perform a 270° right turn on forehand
- 7. Trot down the middle line, stop and back up one horse length
- 8. Walk to finish



BCC Summer Bowl 2019 Hunt Seat Equitation Amateur/Youth



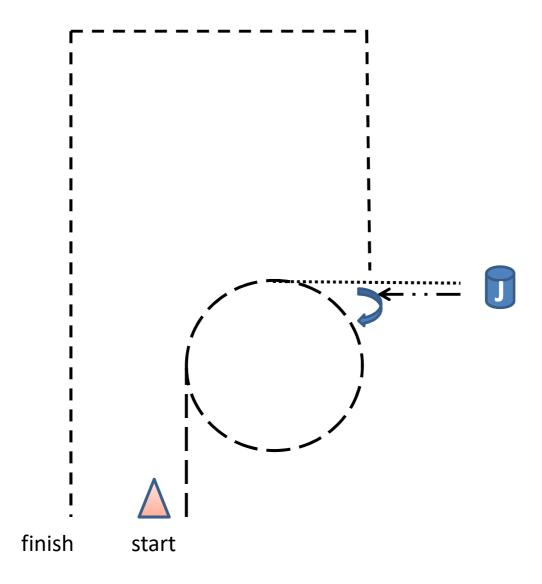


- 1. Trot (LD) straight down the long side of the arena
- 2. Canter ½ right circle, continue on the diagonal
- 3. At the center of the arena walk approx. two horse lengths
- 4. Canter ½ circle with increased speed
- 5. Trot (RD) down the diagonal, stop and back up one horse length
- 6. Perform a 230° right turn on hocks
- 7. walk to finish



BCC Summer Bowl 2019 Showmanship Amateur / Youth



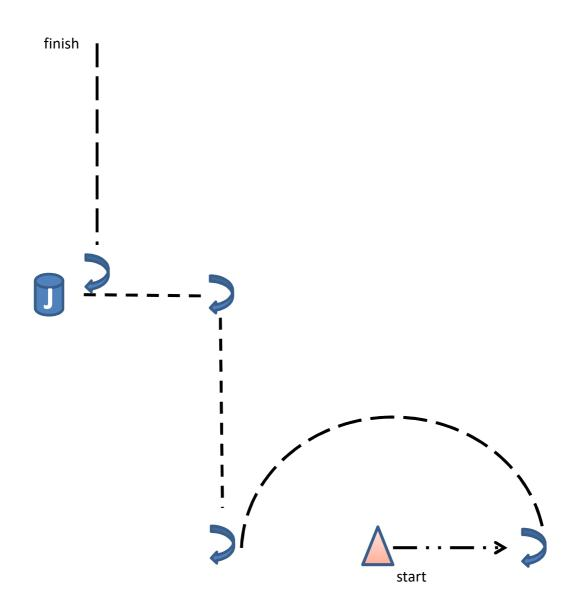


- 1. Be ready at the cone
- 2. Trot straight then perform 1 ¼ circle, walk straight to the judge
- 3. set up for inspection, when dismissed back up one horse length
- 4. Turn 630°
- 5. Trot as drawn, then trot to finish
- 6. Stop when even with the cone



BCC Summer Bowl 2019 Showmanship L1 Amateur / Youth





- 1. Be ready facing the cone
- 2. Back one horse length
- 3. Turn 90°
- 4. Trot half circle
- 5. Stop and turn 180°
- 6. Walk and turn 270°
- 7. Walk to the judge and setup for inspection
- 8. When dismissed turn 90° and trot to finish

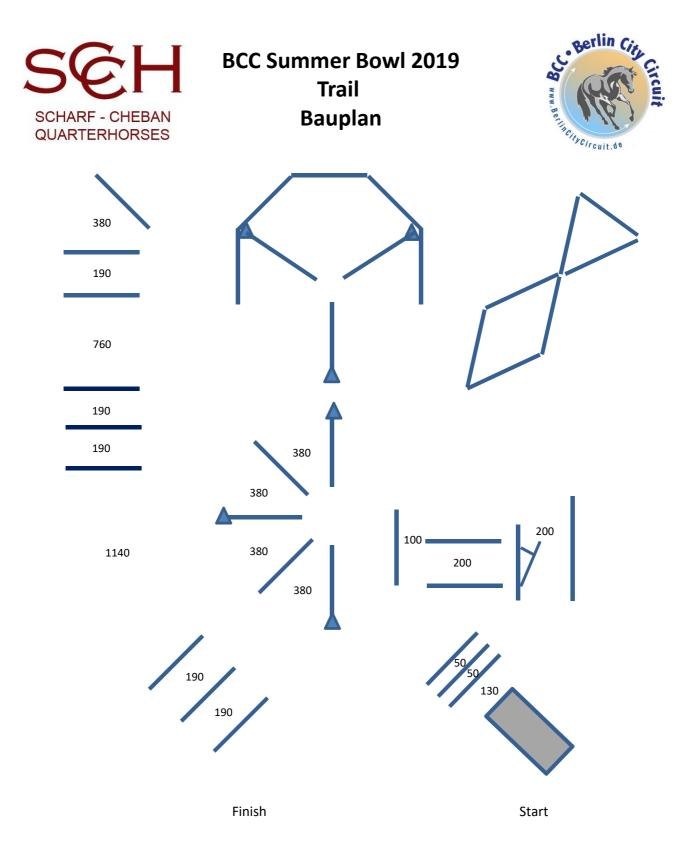








RO 6	Ranch Riding	#13
443002	Ranch Riding L1	#13
243002	Ranch Riding L1	#13
143004	Ranch Riding L1	#15
RO 7	Reining	#1
234002	Reining L1	#13
134004	Reining L1	#12
434002	Reining L1	#4
136004	Western Riding L1	#L2
236002	Western Riding L1	#L4
436002	Western Riding L1	#L4
443000	Ranch Riding L3	#12
243000	Ranch Riding L3	#12
143000	Ranch Riding a.A.	#7
434000	Reining L3	#8
436000	Western Riding L3	#2
236000	Western Riding L3	#2
136000	Western Riding a.A.	#4
134000	Reining a.A.	#9
234000	Reining L3	#11



Legende



Pylone / Pflanze



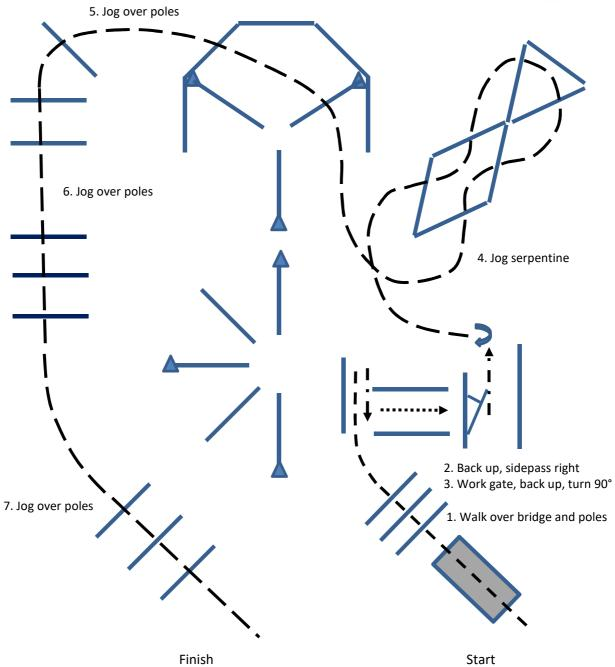
Erhöhung

alle Trab- und Galoppstangen a 3,5 m Schrittstangen und Viereck a 2m



BCC Summer Bowl 2019 Trail W/T

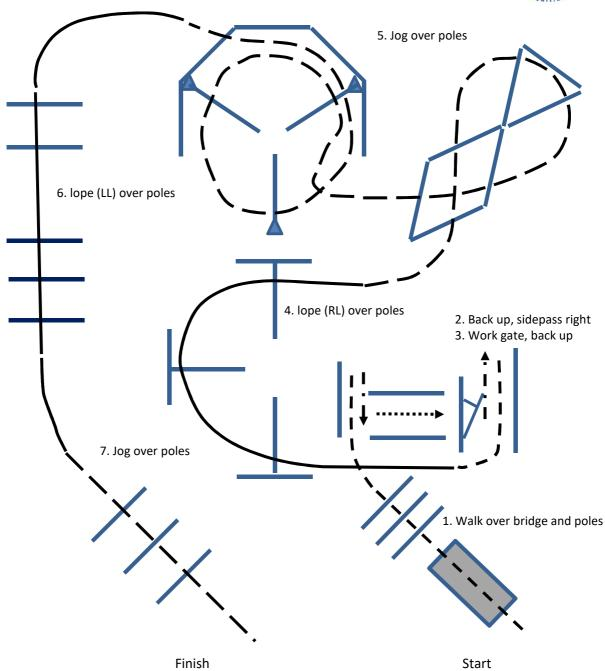






BCC Summer Bowl 2019 Trail L1 Amateur/Youth, RO

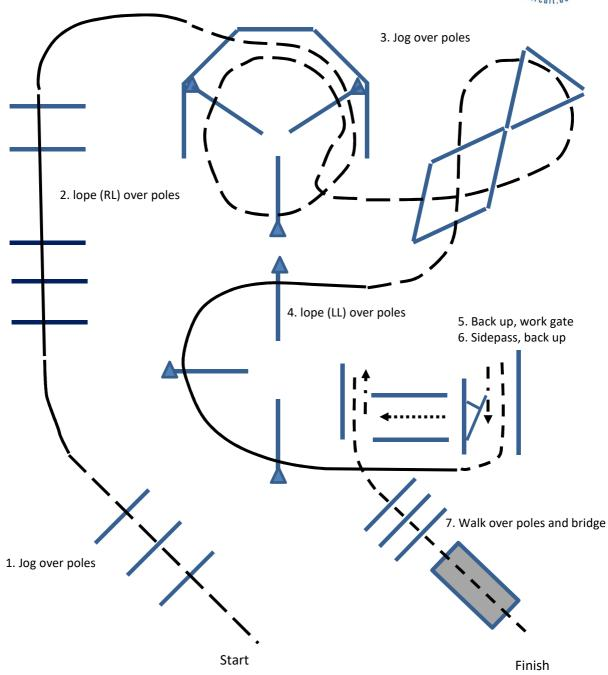






BCC Summer Bowl 2019 Trail L1 Open



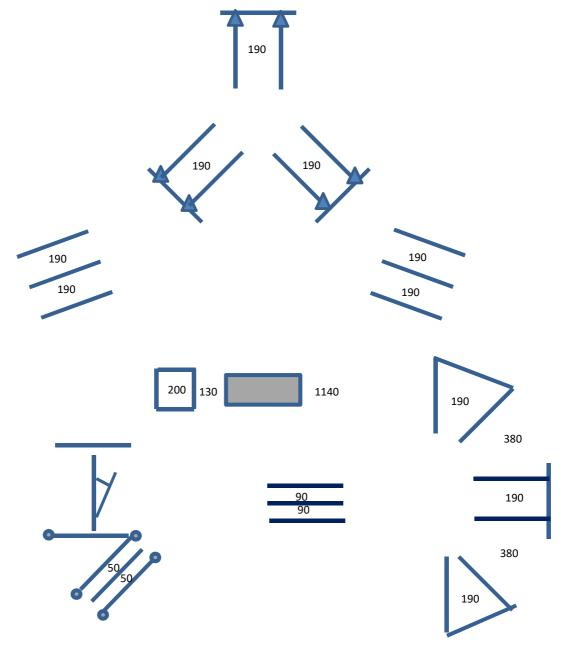




Legende

BCC Summer Bowl 2019 Trail Bauplan





Start

Pylone / Pflanze

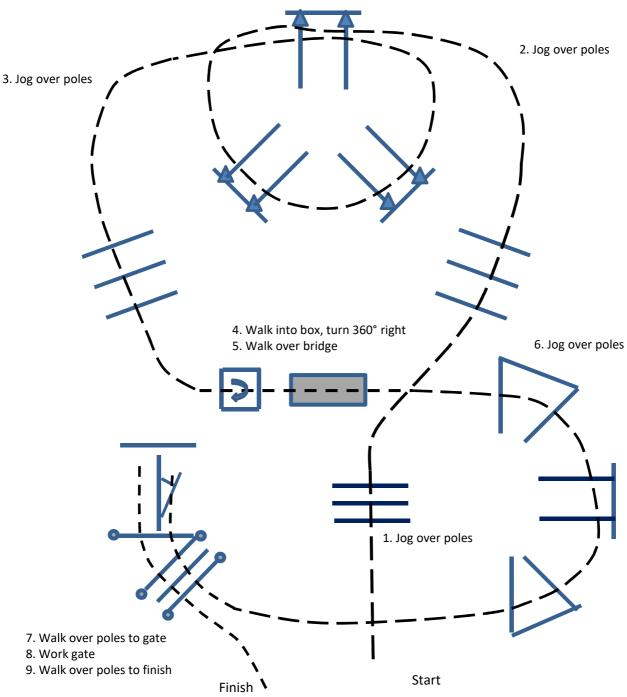
alle Trab- und Galoppstangen a 3,5 m
Schrittstangen und Viereck a 2m

Finish



BCC Summer Bowl 2019 Trail Trail in Hand

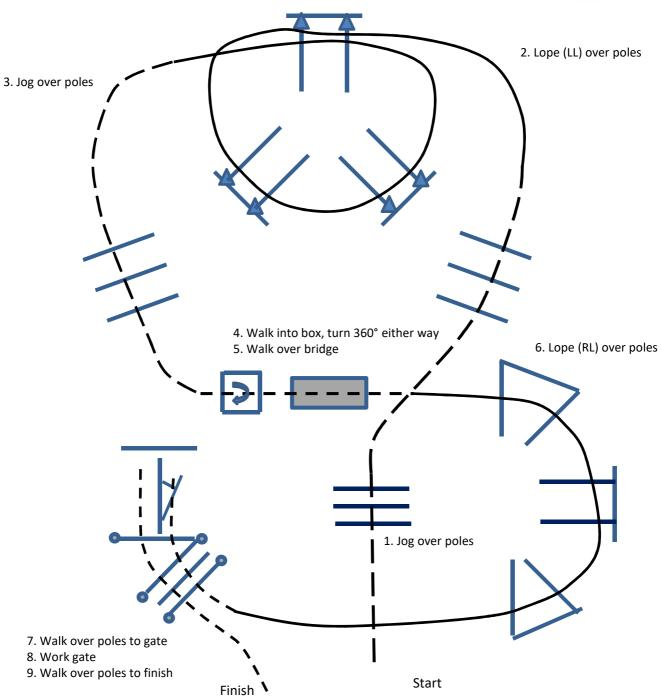






BCC Summer Bowl 2019 Trail Open

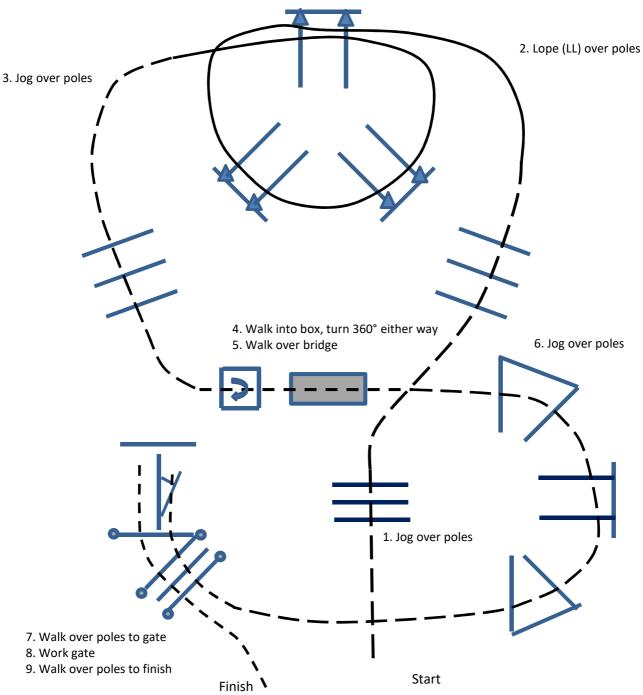






BCC Summer Bowl 2019 Trail Amateur/Youth







BCC Summer Bowl 2019 Trail Equitop Trail Cup



